#### **Emergency Contacts**

Matter	Tel. no.	Contact
Fire / Emergency / Rescue	119	Fire Department
Incidents / Accidents	110	Police
Disaster-related problems	089-987-7000	Matsuyama City Disaster Mgmt. HQ

#### **Other Contacts**

Matter	Tel. no.	Contact
Learning about disaster risks, evacuation shelters, etc. near where you live	089-948-6795	Matsuyama City Disaster & Crisis Management Div.
Problems in daily life	080-4783-5253	Ehime Prefecture International Center(EPIC)
Problems in daily life	089-943-2025	Matsuyama International Center(MIC)

[Published]Feb. 2022

Matsuyama City General Affairs Dept. Disaster & Crisis Management Div., Matsuyama City Disaster Preparedness Education Promotion Council, Matsuyama Bosai Leaders Training Center

[Cooperation] Matsuyama International Center,

にほんご町内会, ゆい・結・Yui

CLAIR 一般版法人 自治体国際化協会



For all residenis

# Matsuyama Disaster Preparedness Workbook

Disaster Risk Reduction Project for Multicultural Communities



This workbook has been created with the assistance of the Council of Local Authorities for International Relations.

#### **Contents**

pp.3-4 1 What areas in the home are dangerous? ② What should you do first during an earthquake? 2.大雨・台風 Heavy Rain & Typhoons ・・・・・・・ pp.5-6 What kinds of things happen during storm surges and sediment disasters? Ōkina saigai ga okitara komarukoto 3.大きな災害が起きたら困ること Trouble You May Experience During a Major Disaster ••• p.7 ⑤ What will you be unable to use if you lose access to electricity, gas, water, telephone service, or the internet? Hinanio 4. 避難所 Evacuation Shelters \* \* \* \* \* \* \* \* \* \* pp.8-9 © Find out about designated evacuation shelters near where you live. 🕅 🗇 What will you find at evacuations shelters ? 5. 日頃の備え Routine Preparations ・・・・・・ pp.10-13 Mhat are emergency rations? ① Try using an emergency toilet. Saigaiii ni vakudatsu Web saito to apuri 6.災害時に役立つWebサイトとアプリ Helpful Websites & Apps for Times of Disaster •••• p.14 Jishin, Ōame, Taifū no toki ni tsukau Nihongo 7. 地震、大雨、台風のときに使う日本語 Japanese Words Related to Earthquakes, Heavy Rain & Typhoons • • • p.15 **Exercises:** Try 🖎 Consider Learn

This workbook is meant to be discussed and worked on together by Japanese and foreign residents in order to:

- ♦Learn about disasters and how to prepare for them
- ◆Cultivate deeper mutual understanding transcending national boundaries

Please have an enjoyable time together working on the 10 included exercises.



### 1. 地震 Earthquakes

- Earthquakes are difficult to predict.
- Large earthquakes may also be followed by aftershocks.



Smaller earthquakes that may occur repeatedly in the same place following a large earthquake. Try to stay in a safe location for about 1 week after an earthquake occurs.

#### Nankai Trough Megaguake

A large earthquake expected to occur in Matsuyama.

#### Megaquake projections

- ■Max. seismic intensity: 7
- ■2-3 mins of shaking
- ■Tsunami arriving within 2 hrs

# Earthquake with seismic intensity of 7 Movement impeded Buildings collapse

#### **Damage projections**

Damage to buildings

Harm to people



Fatalities 715
Injuries 5,707

Completely destroyed 35,759 Partially destroyed 25,974 大大

Evacuees (after 1 day)

89,002

Source: Ehime Prefecture Earthquake Damage Projection Survey, Dec. 2013

"Scale of earthquake: M9.0; Scenario for projections: late at night in winter for Harm to People, 6pm in winter for other categories; Wind speed: gale force"



#### 1. Earthquakes



Kinkyū jishin sokuhō 緊急地震速報 Earthquake Early Warnings (EEW)

Automatic announcements delivered to mobile phones when powerful quakes are set to occur

#### Actions to Take When Earthquakes Occur



#### 2 What should you do first during an earthquake?



DROP! Crouch down low



COVER! Protect your head



HOLD ON! Stay put during shaking

#### Actions to Take When the Shaking Subsides

#### Check yourself and your surroundings



Injuries









Dangerous things nearby

**Evacuation information** 

#### After 5-20 mins : People in dangerous places move to safe locations

If you're near the sea
⇒a tsunami might come

If you're near a steep slope
⇒the slope might come crashing down





People worried about staying at home, go to a designated evacuation shelter (⇒ p. 8)

# 2.大雨·台風 Heavy Rain & Typhoons

- In Japan, beware of heavy rain in June and July, and typhoons from August to October.
- •Heavy rain may cause flooding and sediment disasters (landslides).
- Typhoons may also cause storm surges.



Takashio 高潮 Storm Surge

When powerful low-pressure systems such as typhoons cause tide levels to surge to abnormal heights. Seawater may flood into houses near the sea.



**3** What kinds of things happen during storm surges and sediment disasters?

#### Flooding



 Water overflows from rivers and comes surging through



Houses and cars may be swept away by river water

\* Provided by Seiyo City General Affairs Dept. Crisis Management Div.

#### Sediment disasters .....



 Earth comes surging down from hills or mountains



Houses and cars may be swept away by earth

All photos show results of heavy downpours in July 2018. Photos of flooding show Seiyo City; sediment disaster photos show Matsuyama City.

#### **Actions to Take During Heavy Rain & Typhoons**



4 Check up on dangerous places around where you live.

Use the Matsuyama Hazard Map Web Edition (available in 5 languages)



①Select a type of disaster



#### 2 Colored areas are hazardous



3 Indicate disaster risks that apply to your home with checkmarks

□ Sediment disasters □ Flooding □ Tsunamis □ Storm surges

#### Check for evacuation information

- People who live in areas with disaster risks should evacuate to a designated evacuation shelter nearby when evacuation information is announced.
- Evacuation information will be announced through sources including the Matsuyama City Disaster Management Portal (⇒ p. 14) and TV.
- If it is dangerous to go outside, shelter indoors on the 2nd floor of a building or higher.



More about evacuation information Cabinet Office website)

Ōkina saigai ga okitara komarukoto

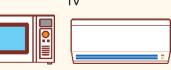
## 3. Trouble You May Experience During a Major Disaster

•If a major disaster occurs, help won't arrive immediately.

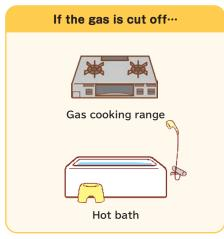
•You should try to be prepared to manage on your own for about 3 days to 1 week.







Air conditioner Microwave









Amount of time until lifeline services were restored

#### (2016 Kumamoto earthquake)

Source: Responses to the 2016 Kumamoto Earthquake (MLIT)













### 4. 避難所 Evacuation Shelters

- Places to temporarily keep yourself safe from disasters such as earthquakes, heavy rain, and typhoons.
- Available for everyone to use free of charge.
- People sheltering at home can also receive food supplies, etc. from nearby designated evacuation shelters.





Shitei kinkyū hinanbasho

指定緊急避難場所 Designated Emergency Evacuation Sites

- · Places to seek shelter after major earthquakes.
- · Places that are spacious and safe, such as public parks and school playing fields.
- · Not for overnight use.



Shitei hinanjo

指定避難所 Designated Evacuation Shelters

- · Places for people who are uneasy about staying in their own home.
- · Places such as community centers and school gymnasiums.
- · Reservations not required.



**(6)** Find out about designated evacuation shelters near where you live.

Use the Matsuyama Hazard Map Web Edition (available in 5 languages)



①Select "Designated Evacuation Shelters" under "Evacuation Shelters"



②Search for designated evacuation shelters near where you live





#### ? What will you find at evacuation shelters?



①Living spaces

Many different people live together here.



②Distribution of food & daily necessities You and your family will receive just the amount you need.





③Bulletin boards with information Details such as times for receiving food will be posted.



Dedicated space for pets Please bring pet food and cages or kennels that you will need.

Photo ③ source: Institute of Scientific Approaches for Fire & Disaster, Disaster Photo Database

- ullet Be sure to bring items necessary for your daily life. ( $\Rightarrow$  p. 11)
- Evacuation shelters are equipped with staff members.
   Feel free to consult with them if you are experiencing a problem or need help understanding something.
- Everyone works together when staying at evacuation shelters.

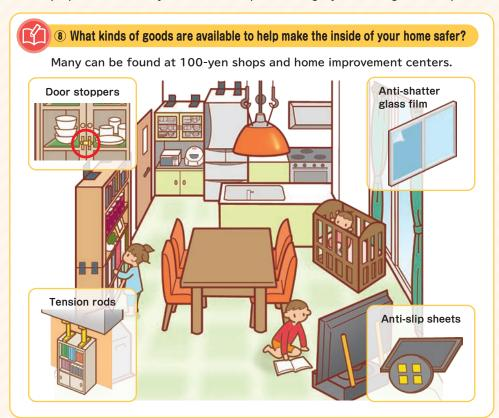
Try to help out as you are able.



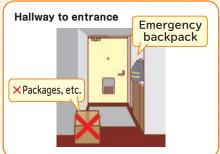
Evacuation shelter staff

#### 1) Make the inside of your home safe

•Make preparations inside your home to keep from being injured during an earthquake.







#### 2 Put together a backpack with an emergency kit

•In times of disaster, things you need may not be immediately available.

•Put together a backpack with an emergency kit including things you need and take it with you when evacuating.







Flashlight

towels







Passport,

residence card



Change of clothes, Portable radio

Cash

Masks

AC adapter for mobile phone

Health insurance card

#### Things to prepare if necessary/if applicable











contact lenses

Feminine hygiene products

Baby formula, diapers

Pet supplies

#### 9 What are emergency rations?

- Food supplies that can be eaten without using electricity or gas.
- Shelf-stable for 3-5 years.
- Available for purchase at home improvement stores, grocery stores, from online merchants, etc.
- Halal-certified and hypoallergenic options are available.



#### Cooked and dry-packed rice

Rice in a dried form. Ready to eat after mixing with hot or cold water.



#### **Canned foods**

Fish, meat, and bread are available in canned forms



#### **Meals Ready** to Eat (MRE)

Can be eaten even without heating up the contents.

#### **3** Prepare things you will need so that you can stay at home

•In times of disaster, things you need may not be immediately available.

Try to have on hand enough necessities to last at least 3 days; preferably 1 week.



#### Water, food

- •Things you can consume right away without cooking.
- •Be sure to make your own preparations of special types you may need, such as halal-certified or hypoallergenic options.





#### Plastic water containers, emergency water bags

Fill with water at evacuation shelters and carry home.





Use for cooking, etc. Be sure to have gas cylinders on hand too.









# 10 Try using an emergency toilet. During major disasters, flush toilets may not be usable. At such times, use emergency toilets instead. Coagulant

# **4** Arrange ways of communicating with family members & people you know

- •During major disasters, telephone and internet service may be unavailable or unreliable.
- Be sure to have regular discussions with people who are important to you about how you will stay in touch with each other.

#### Confirming safety status during disasters



#### 171 Disaster Emergency Message Dial

- ·Connect via telephone
- ·Record/review voice messages







(English)

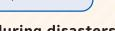






- Connect through internet
   Post/review text-based messages
  - (79 languages)





#### Useful communication methods during disasters

#### **Public wireless LAN service**

Register

Free Wi-Fi that can be used during major disasters.



#### **Public telephones**

Can be used free of charge during major disasters.

Be sure to review where they are located in your area.



In times of disaster, you may not be able to use smartphones.

It's a good idea to write down friends' and family members' phone numbers and keep them with you in your wallet, purse, briefcase, etc.

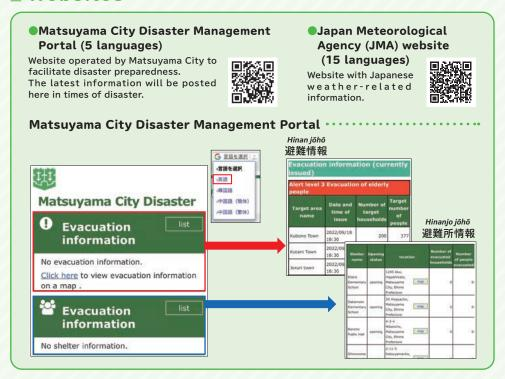






# 後書時に役立つWebサイトとアプリ Helpful Websites & Apps for Times of Disaster

#### **■** Websites



#### Apps



#### **NHK WORLD-JAPAN** (18 languages)

Provides news from NHK, as well as emergency information for earthquakes.





Android

#### Safety tips (15 languages)

Useful app for finding out disaster-related information.





#### VoiceTra (31 languages)

Provides voice and text translations of your speech.



7. 地震、大雨、台風のときに使う日本語 Japanese Words Related to Earthquakes, Heavy Rain & Typhoons

#### **Earthquakes:**

Word	Meaning
Shindo 震 度	Seismic intensity of an earthquake. The scale goes from 0 to 7.
Shingenchi 震源地	Epicenter: the point where an earthquake originates.
Tōkai 倒 壊	Collapse and destruction of houses and buildings.
Takadai 高 台	High ground: locations high above sea level.

#### **Heavy rain / Typhoons:**

Word	Meaning	
Tsuyu 梅 雨	Rainy season from June to July when Japan gets a lot of rainfall.	
Fūsuigai 風水害	Storm and flood damage caused by strong rain, wind, etc.	
Chūihō 注意報	Advisory providing notice that a disaster might occur.	
Keihō 警 報	Warning providing notice that a major disaster might occur.	
Kasen no zōsui 河川の増水	River swelling when water levels rise in rivers.	
Kasen no hanran 河川の氾濫	River flooding when rivers overflow.	
Kaoku no shinsui 家屋の浸水	<u>Inundation of houses</u> when water flows in.	

#### **Earthquakes / Heavy rain / Typhoons:**

Word	Meaning
Bōsai gyōsei musen 防災行政無線	Emergency Broadcast System: a city operated wireless system. Notifications from Matsuyama City can be heard even outside houses.
Anpi kakunin 安否確認	$\underline{\underline{Safety}}\ confirmations\ conducted\ in\ times\ of\ disaster\ to\ check\ on\ the\ well-being$ $\underline{of}\ family\ members,\ friends,\ etc.$
Hisai suru 被災する	To be afflicted by disaster, including suffering injury, having family members or friends perish, having one's house destroyed, or experiencing difficulties and disruptions to life due to disasters.
Takidashi 炊き出し	$\underline{\underline{\text{Distribution of food}}};$ cooking and providing hot meals to all at evacuation centers, etc.
Futsū 不 通	Interruption of service, such as telephone or internet service outages. Also used for railways, roads, streets, etc. that are cut off due to damage.
Fukkyū suru 復旧する	Restoration of something that has been broken or out of use so that it can be used once again.